




Snom M25 DECT Phone Instructions

1. Making Calls

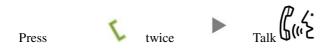
i. Outside Calls



ii. Calling Other Extension



iii. Redial



2. Answering Calls



3. Holding a Call

i. To Hold



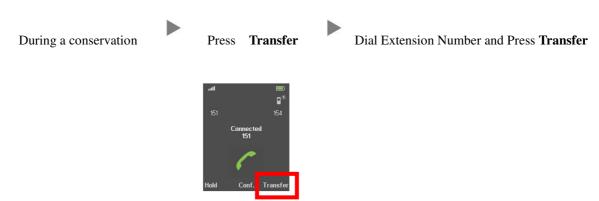
ii. To Retrieve a call (Call Hold retrieve)

Press **Retrieve**

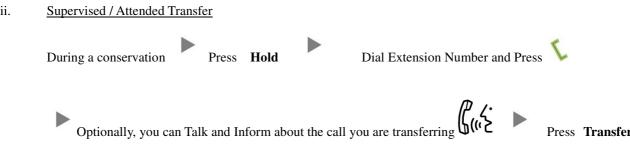


Transferring a Call / Call Transfer

Blind / Unattended Transfer

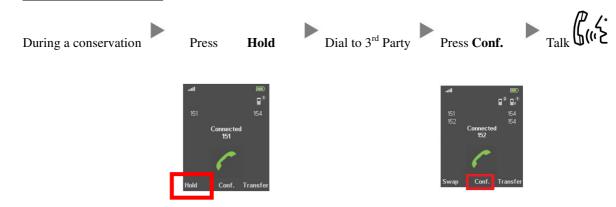


ii.



Making a conference (Conference Call) 5.

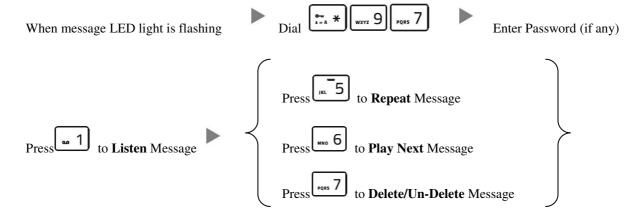
i. To Establish a Conference



To Leave a conference ii.

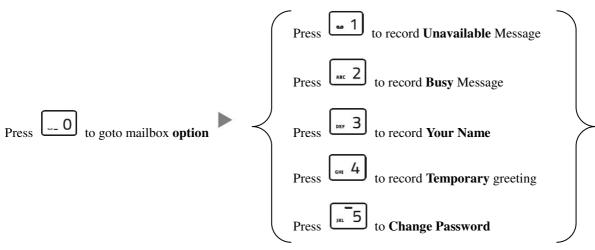


6. Checking Voice Mail



7. <u>Voice Mail Setup</u>

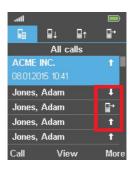




8. <u>Checking Call History</u>



Icon	Meaning
1	Received Calls
1	Dialed Calls
	Missed Calls



9. Adjusting Volume





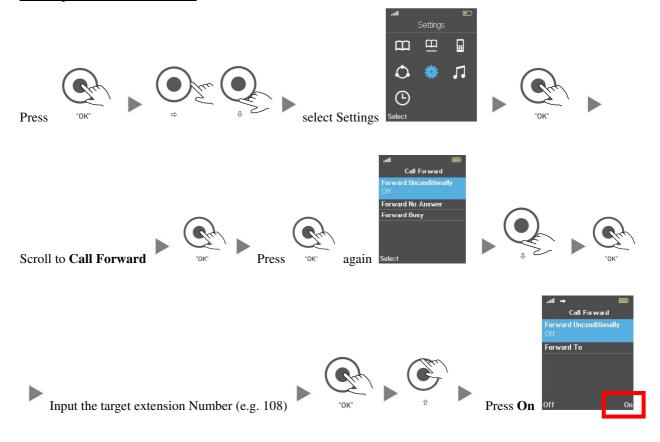


10. <u>Mute</u>



11. Forward Call

i. To set up All Call Forward Mode



ii. To Cancel Call Forward

