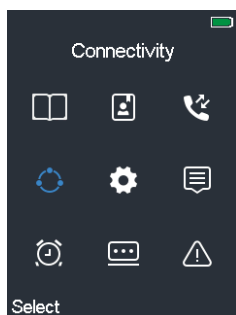
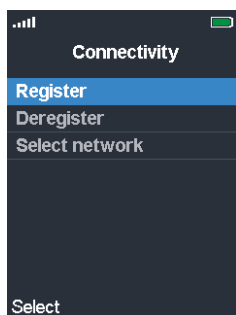



Registering a Snom M30 to a Base Station

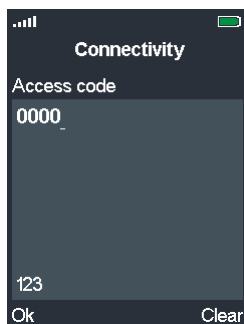
1. Press  Press down  Over “ Connectivity” Press  “OK”



2. Press “Select” or  when “Register” is selected



3. Once prompted for the “Access Code” – enter “0000” followed by the  button



4. When successful paired, the extension number will be shown on the display

