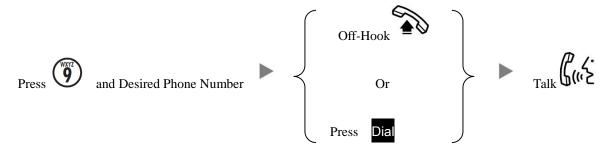




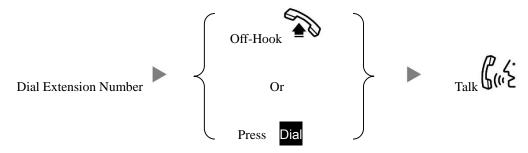
Polycom VVX301/401 Instructions

1. Making Calls

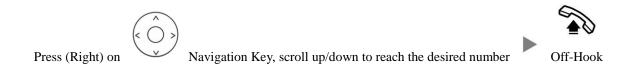
i. Outside Calls



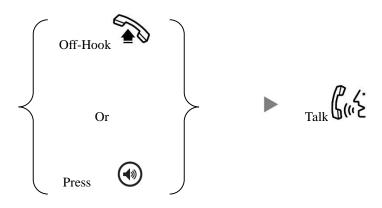
ii. Calling Other Extension



iii. Redial



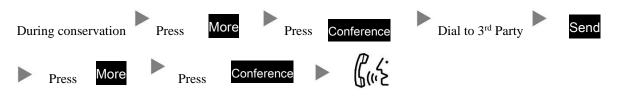
2. Answering Calls



Transferring a Call / Call Transfer **3.** Blind / Unattended Transfer During conservation Press Press More Blind Dial Extension No. Supervised / Attended Transfer ii. During conservation Press Press Dial Extension No. Send Confirm with 3rd party about the call transfer Transfer **Holding a Call** To Hold i. Press During a conservation Hold ii. To Retrieve a call (Call Hold retrieve) Flashing Line Key Press Making a conference (Conference Call)

5.

i. To Establish a Conference



To Leave a conference and talk to the one of the party ii.



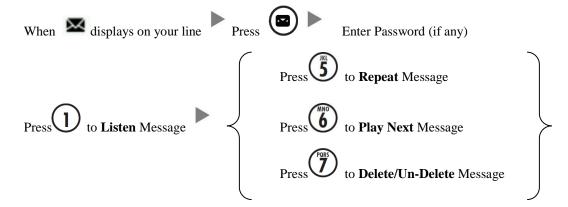
iii.



To Leave a conference iv.

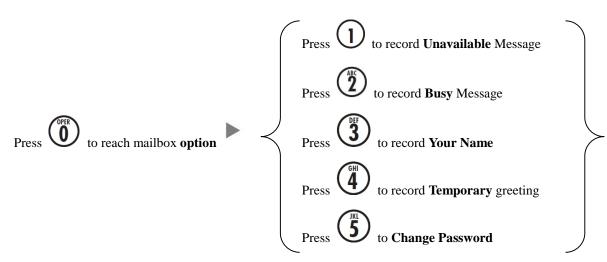
> End Call (Rest of the parties will be in conversation, until they hang-up) Press

6. Checking Voice Mail



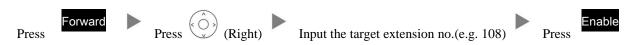
7. Voice Mail Setup





8. Forward Call

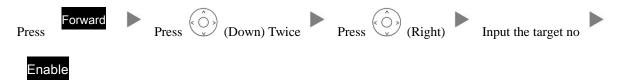
i. To set up All/Always Call Forward



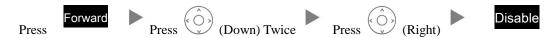
ii. To cancel All/Always Call Forward




iii. To set up Busy Call Forward



iv. To cancel Busy Call Forward



v. To set up Time / No Answer Call Forward



vi. To Cancel Time / No Answer Call Forward



9. Address Book

