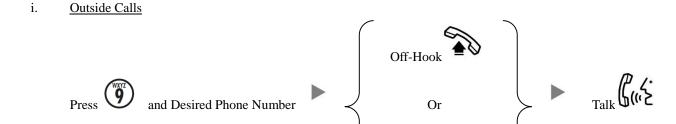
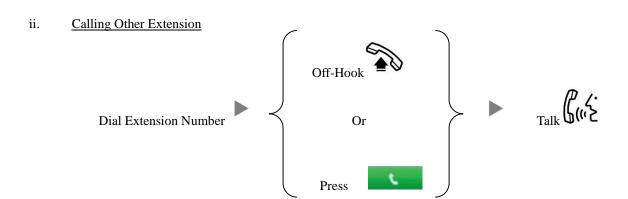




Polycom VVX500/501/600/601 Instructions

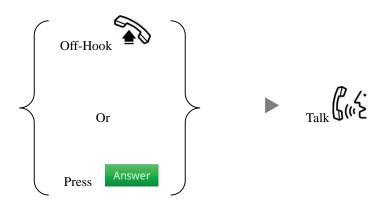
1. Making Calls







2. Answering Calls



3. Transferring a Call / Call Transfer

i. <u>Blind / Unattended Transfer</u>



ii. Supervised / Attended Transfer



4. Holding a Call

i. <u>To Hold</u>



ii. To Retrieve a call (Call Hold retrieve)



5. Making a conference (Conference Call)

i. To Establish a Conference



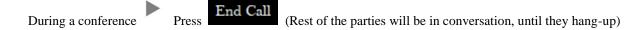
ii. To Leave a conference and talk to the one of the party



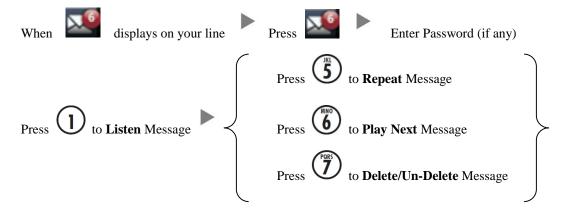
iii. <u>To resume a conference</u>



iv. To Leave a conference

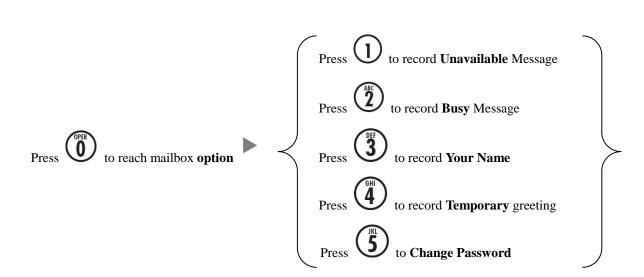


6. Checking Voice Mail



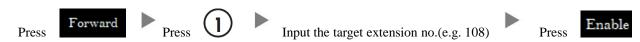
Enter Password (if any)

7. Voice Mail Setup



8. Forward Call

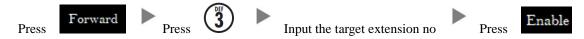
i. <u>To set up All/Always Call Forward</u>



ii. To cancel All/Always Call Forward



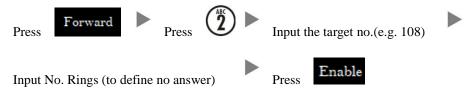
iii. To set up Busy Call Forward



iv. To cancel Busy Call Forward



v. To set up Time / No Answer Call Forward



vi. To Cancel Time / No Answer Call Forward



9. Address Book

